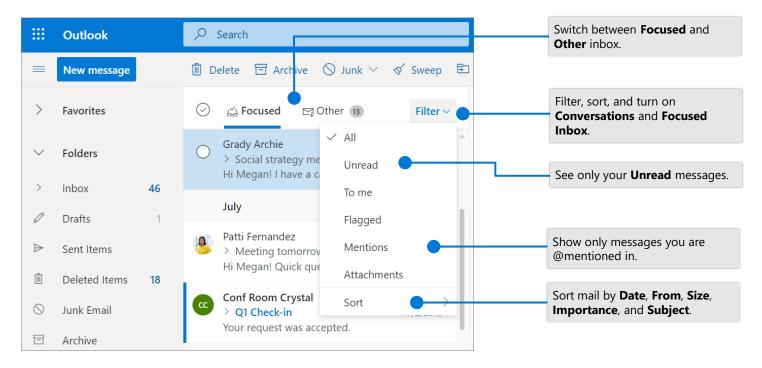
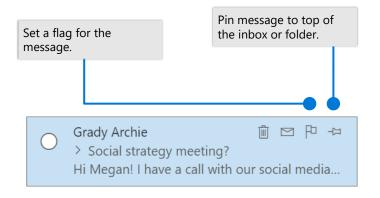
Cheat sheet - Outlook on the web Mail



Organize your Inbox

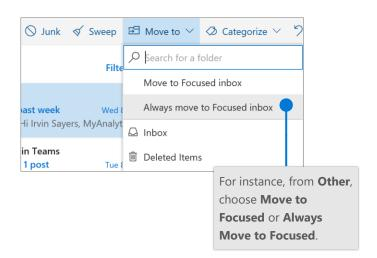


Flag messages



Train your Focused Inbox

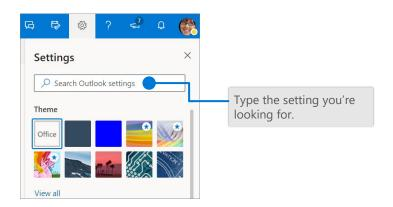
Switch between the **Focused** or **Other** inbox, select the message you want to move, and then select **Move to**.



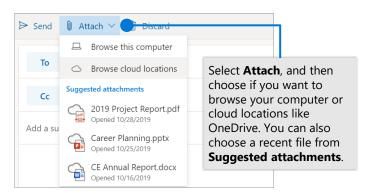
Cheat sheet - Outlook on the web Mail



Find the settings you want to change with Search

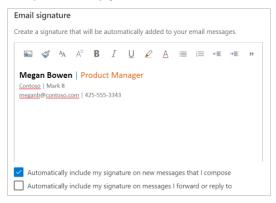


Upload a file and attach a link to a message



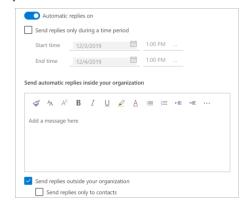
Create a signature

Select > View all Outlook settings > Mail > Compose and reply

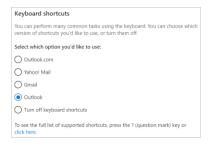


Set an Out of Office notification

Select > View all Outlook settings > Mail > Automatic replies



Choose your keyboard shortcuts



Select > View all Outlook settings > General > Accessibility, and choose which version

of shortcuts to use

Outlook shortcuts include:

New message	Ctrl + N
Reply	Ctrl + R
Reply All	Ctrl + Shift + R
Forward	Ctrl + Shift + F
Previous/Next	Up/Down keys
More Keyboard Shortcuts:	

https://go.microsoft.com/fwlink/?linkid=2025075

More info

Outlook on the web Help, https://go.microsoft.com/fwlink/?linkid=864505

Differences between desktop, online, and mobile, https://go.microsoft.com/fwlink/?linkid=864504